# Creating a Simple Presentation with PowerPoint



## Objectives

At the end of this session, you will be able to:

- Start Microsoft PowerPoint
- Create a new presentation
- Navigate and edit slides
- Apply design templates to slides
- Apply background colours to slides
- Change the colour scheme of the slides
- Save a presentation



### **Basic PowerPoint**

#### **PowerPoint**

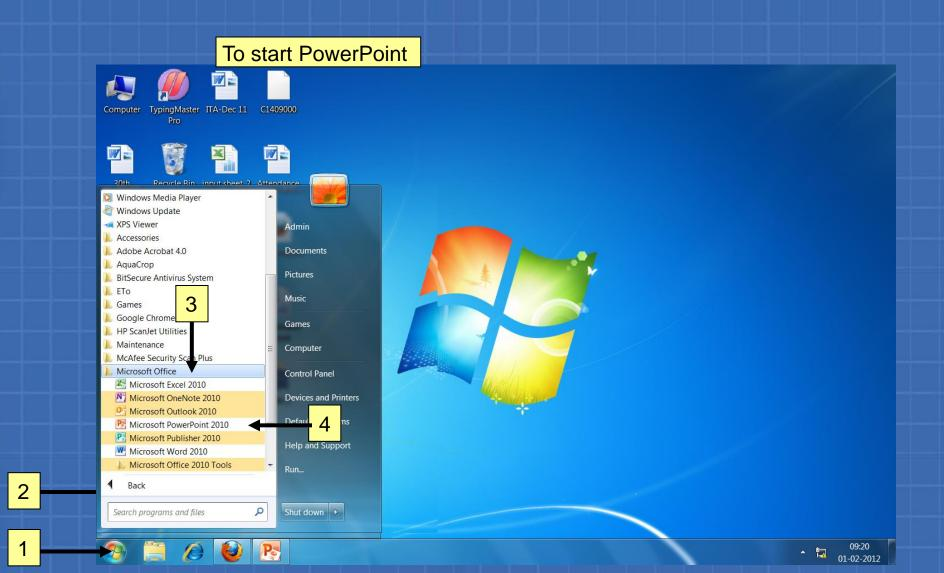
- Is an application software.
- Is used to create attractive presentations.

#### PowerPoint slides can be:

- Presented to a large audience by using a projector.
- Made colourful and attractive by adding pictures, coloured text, movie and sound clips or animated objects.
- Edited or modified at any time.



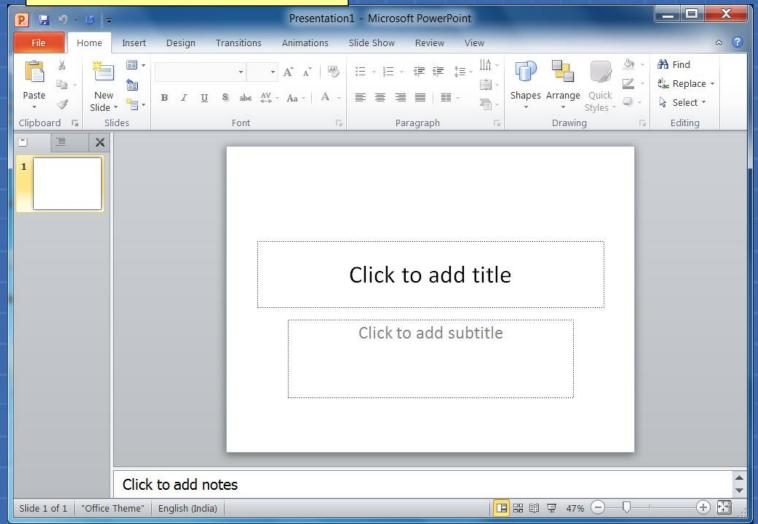
# Starting PowerPoint





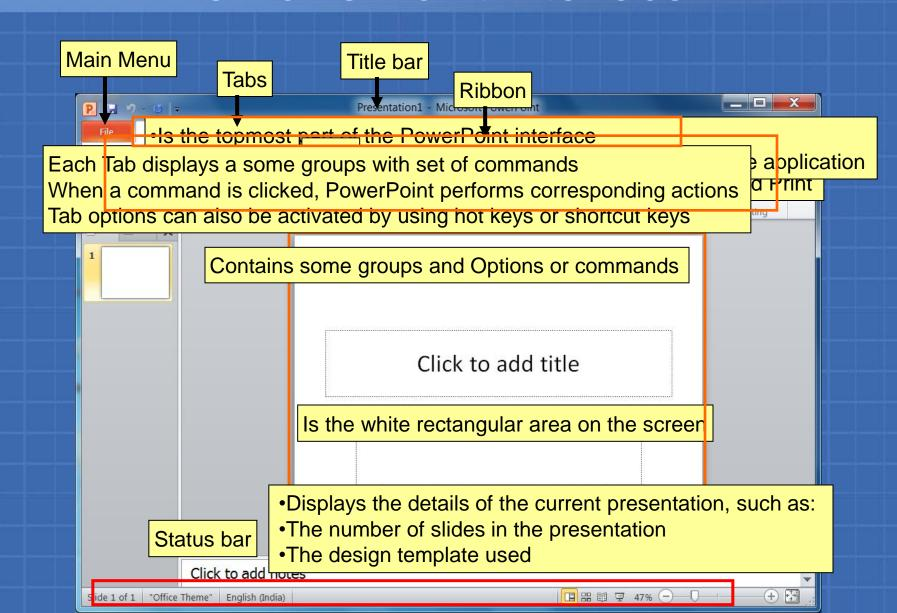
## Starting PowerPoint (Contd..)

#### The PowerPoint opens as shown





#### The PowerPoint Interface



## Activity 12.1.1



Match the hot keys with their respective menus on the menu bar.

Menu	Hot keys
File	ALT + F
Home	ALT + H
Insert	ALT + N
Design	ALT + G
Transitions	ALT + K
Animations	ALT + A
Slide Show	ALT + S
Review	ALT + R
View	ALT + W